

Employee Benefits Made **Simple**.



Meet Simply Benefits.

Employee Benefits Made Simple.

Simply Benefits is a **100% digital Employee Benefits Third-Party Payor (TPP)** that allows employees, employers, and advisors take better control of their employee benefits management on their own dedicated, user-friendly platform.

In other words — we **offer employee health benefits** through our platform and **make them easy** by creating straightforward, accessible, and innovative employee benefits solutions.

How it Works.

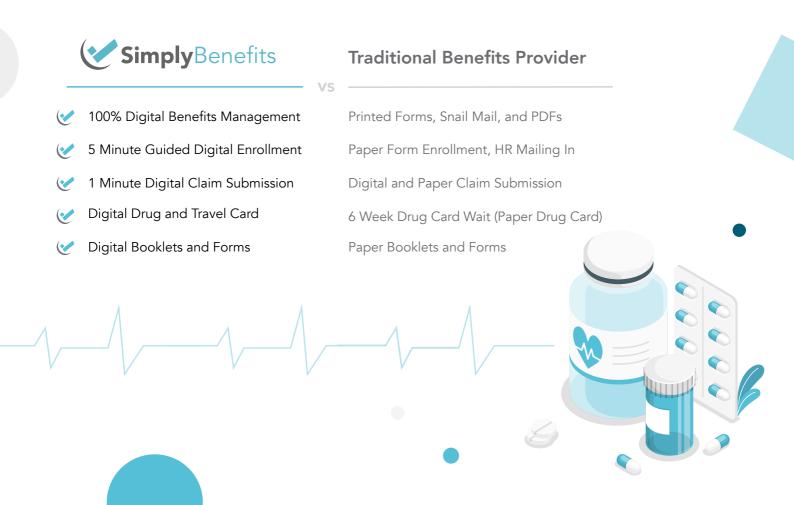
We believe that advisors are integral to the world of employee benefits, which is why we'll never go direct.

It's our mission to work with advisors that are trusted experts in their field to provide their clients with the **best employee benefits** possible. That's why we created not one, but three platforms for each individual (advisor, employer, and employee), so you can onboard faster and manage clients easier through the interconnected platforms.

It all starts with the advisor. You can **digitally create a client** account, upload their census, design a plan, receive pricing, and send off the master application for your client to review **all 100% digitally.**

The best part? We made it easier for employers and employees to manage their benefits needs autonomously, so you have the time to onboard and manage more clients. **It's a win-win-win.**

How Do We Stack Up?



Our **Portals**.

Simply Benefits for Employers.

The employer portal was designed for **busy professionals** that want to get the most out of their TPP.

We created the portal to ensure that **employers and HR administrators** have the **flexibility to easily manage** and make updates to their employees' benefits.

Available on **desktop** and **tablet**.



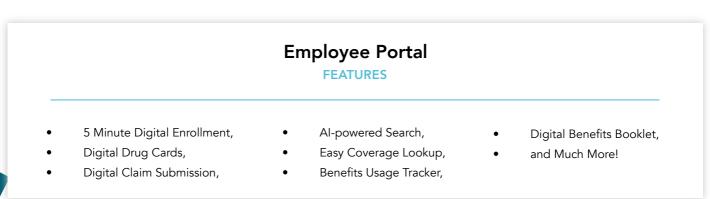
View Employer Portal

Simply Benefits for Employees.

The employee portal was designed to empower employees to **easily access**, and manage their health benefits from virtually anywhere, **24/7**.

The best part? Employees can digitally enroll and begin using their benefits in less than 5 minutes.

Available on desktop, tablet, and smartphone (app).



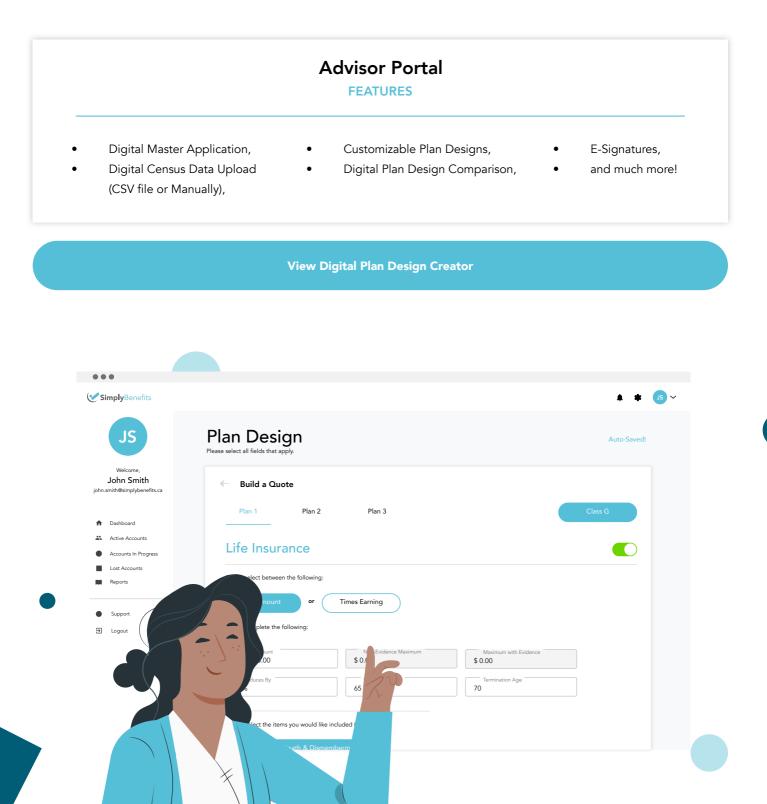
View Employee Portal

Simply Benefits for Advisors.

The advisor portal was designed for **modern thinking** experts in their field.

We created the portal to ensure that managing clients and onboarding new ones is fast, easy, and straightforward.

Available on **desktop** and **tablet**.



Digitally Connected from Advisor to Employee

We know that **the industry is outdated**, which is why it was our mission to make our entire product 100% digital. Now, the process is completely paperless so that **onboarding**, **enrolling**, and **managing is seamless** every step of the way. Check out some of the easy, digital steps in the onboarding process:

SimplyBenefits
Welcome,
John Smith john.smith@simplybenefits.ca
Dashboard
Active Accounts Accounts In Progress
Lost Accounts
Reports
Support
D Logout
Lost Accounts Reports Support

Master Application

You can begin the onboarding process digitally by creating a new account on the advisor dashboard, uploading or **entering census data**, designing a benefits plan, and sending off the details for underwriting/pricing.

Review & Assign Plan

Once our underwriter prices out your submitted plan designs you can easily review **and compare monthly premiums** on your dashboard before assigning the plan that's best for your client.

Once you assign a plan, you can send the master application via email to your client for them to review.

C SimplyBenefits	≜ ≢ (5) ∨
JS	Plan Assign Please select all fields that apply.
Welcome, John Smith john.smith@simplybanefits.ca	Plan Design Assignment Plase select for plan design you would like to move forward with for each class. If the prioring for the plan design is not desirable use the Thister: through thomas both the plane so you will be able to make plan design updates and re-aubmt for underwriting. Once you have
Dashboard Dashboard Active Accounts Accounts In Progress	Rejest Pricing Submit
Lost Accounts	Class: A
Support Logout	Design 1 Total Monthy Case \$56.01 VIEW SUMMARY

U Sint	oly Benefits
	DOWNLOAD PRICING PACKAGE DOWNLOAD PLAN
Review & Sign Application	
Review the master application provided by your account advisor below. Once you f you find any mistakes or issues with the data, please contact your advisor.	feel the application is correct with a witness sign and submit the application below.
	Submit
Group Applicant Data	
Group Applicant Data	
Group Applicant Data The Flower Shop	1
The Flower Shop 123 Lakeshore Avenue, Kelowna, BC V1W 0B3, Canada	1
The Flower Shop	1
The Flower Shop 123 Lakeshore Avenue, Kelowna, BC VIW 083, Canada	1
The Flower Shop 123 Lakeshore Avenue, Kelowna, BC V1W 083, Canada Flower Store	1
The Flower Shop 123 Lakeshore Avenue, Kelowna, BC VTW 083, Canada Flower Store Business is:	1

Client Review

Once you send the master application to your client, they will receive an email with a link to the **digital master application**.

From there, they can download a copy of the pricing package and plan design. Once they review the details, they can e-sign the master application and then you can select when they can officially go live and begin accessing the Simply Benefits platform.

Introducing Digital Employee Enrollment.

We designed a **guided**, **digital enrollment form** that allows employees to easily enroll in their health plan in less than 5 minutes. The best part? Employees can enroll from any location, on any device, any time of day. Here's how:

1	First, employees will receive an email from Simply Benefits , where they can click the "Sign Up" button to be taken to the digital enrollment form ! Then, they will enter their email and create a password.	Create Account Details Dependents Beneficiaries Trustee Spending Accounts Confirm Create Account Email Password CONTINUE	nation		
		Details		2	The second step is for filling out general information like employees' phone number, address, marital status, and coverage type. Some of this information will already be
3	The third step is for adding Dependents . Here is where employees can add their dependents' information such as their name, relationship , and email address. If their spouse has their own coverage they can also enter it here.	Coverage Type CONTINUE			pre-filled from the census data.
5	The fifth step is for employees to add a Trustee . A Trustee only needs to be included if an employee has a beneficiary that's under the age of 18.	CONTINUE First Name Last Name Shares CONTINUE First Name Examples First Name First Name Examples First Name E		4	The fourth step is for selecting Beneficiaries . Here employees can specify which individuals they would like as their beneficiaries and the number of shares that they would like to allocate to them. Employees can add as many beneficiaries as they would like by clicking the "Add Beneficiary" button .
7	Note: If none of their beneficiaries are under 18, then they can skip this step. Once all the information in the form is filled and correct, employees can move onto the final step. This is to e-sign their enrollment form and officially enroll in their benefits plan.	Relationship CONTINUE SpeedCalling Accounts Meetint Spending Account Lifestyle Spending Account Lifestyle Spending Account CONTINUE Continue Lifestyle Spending Account		6	The sixth step is for Spending Accounts (optional). If flexible spending accounts are included in your clients' benefits plan, employees can select how they would like to split the amount available between their Health Spending Account and Lifestyle Spending Account.
	It's that easy!	Signature			

Our **Products**.



We know your clients want **options,** so we created them.

With Simply Benefits, businesses can choose to **upgrade** and completely brand their employer and employee portals (desktop, and app) with **their businesses logo**, **brand colours**, and **dedicated support team**.

Pro

Standard Product

Our most popular, and affordable version of Simply Benefits.

About Pro

Simply Benefits Pro offers a unique and user-friendly experience for employers and employees. Each have their own portal to store, bill, monitor, and manage their employee benefits needs in one simple place.

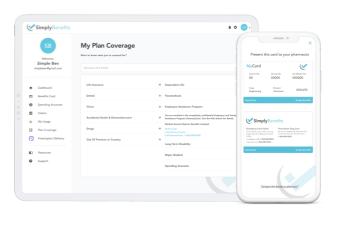
Simply Benefits Pro is perfect for small businesses, or organizations with 500 people or less.

Employer Features

- ✓ Real-Time Updates
- Access Digital Forms
- Send Push Notifications
- ✓ Digital Onboarding
- 🗸 E-Signing

Employee FeaturesDigital Drug Card

- ✓ Quick Claim Submission
- ✓ AI-Powered Search
- Easy Coverage Lookup
- Benefits Usage Tracker



Enterprise

White Label Product

Created for organizations that want to completely own their Employee Benefits experience.

About Enterprise

Simply Benefits Enterprise includes all the same amazing features as Simply Benefits Pro, but with fully branded employer and employee platforms that include your clients' logo, brand colours, and a dedicated support team.

Simply Benefits Enterprise is perfect for large organizations with 500 people or more.

Employer and Employee Features

- ✓ All Pro Features
- Branded Portal
- Brand LogoBrand Colours
- Branded App

Simply Benefits Partnership

We didn't forget about you either. We created Simply Benefits Partnership for advisors that want to **take their operations to the next level**.

Partnership

Advisor Product

Created for advisors that want to use the Simply Benefits portals with their branding.

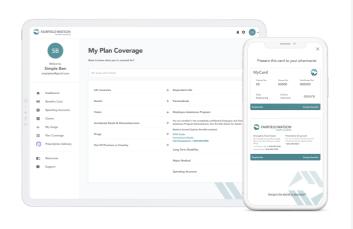
About Partnership

Simply Benefits Partnership was created for advisors who want their own branded Third-Party Payer, with little setup time. All your clients will experience the Simply Benefits platform with your brand colours and logo, from start to finish.

Simply Benefits Partnership is perfect for brokerages that have 15+ advisors.

Employer and Employee Features

- All Pro FeaturesYour Brand Logo
- Branded PortalBranded App
- Your Brand Colours



Let's Chat.

Interested in learning more? Let's talk!

EMAIL	keenan.hall@simplybenefits.ca	EMAIL	joanne.willis@simplybenefits.ca
TELEPHONE	(778) 484-9816	TELEPHONE	(519) 818-5683
ADDRESS	601-460 Doyle Ave, Kelowna BC V1Y 0C2	ADDRESS	74 Stanley St, Ayr ON N0B1E0
WEBSITE	simplybenefits.ca	WEBSITE	simplybenefits.ca

Videos Made to Help.

If you need help check out some of our videos that walk you through each part of the platform.



Watch Video





Watch Video



How to Create Classes, Divisions, and Upload Account History Watch Video



How to Set Commissions Watch Video



How to Assign Plans and Request for Approval Watch Video

